GENERAL PUMP A member of the Interpump Group

- Heavy-duty cast aluminum flange and self-adjusting resilient coupling
- Quiet, low maintenance drive system •
- Easy to assemble, with all required mounting • hardware included
- Compact design •

DRIVE COMPONENTS

SPECIFICATIONS

Flange & Couplers



PUMP SERIES	MOTOR FRAME	HP RATING	COUPLER PART NUMBER	FLANGE PART NUMBER
63, 44, 53, 58 and 60 Series	NEMA-C Electric 184TC	4 to 8 HP	ZG184TC	ZF184N
50 and 51 Series	NEMA-C Electric 184TC	3 and 5 HP	ZG091	ZF184
47, 48 59 and 66 Series	NEMA-C Electric 213TC, 215TC and 184TC	Up to 15 HP @ 1750 RPM	ZG202	ZF213215
49, 50 and 51 Series	NEMA-C Electric 56C, 145TC and 182TC	1-1/2 and 2 HP	ZG56C (56C) ZG145TC	ZF56145
44, 53, 58, 60 and 63 Series	NEMA-C Electric 213TC and 215TC	5 - 15 HP	ZG202	ZF213215E
47, 48, 59 and 66 Series	IEC90-B14	0.75 - 2.2 KW	Included	101056

ASSEMBLY PROCEDURE

~~<u>0</u>

- 1. Pump and motor shafts should be free of nicks and burrs, coated with a film of anti-seize grease and keys installed.
- 2. Remove and discard retainer, where applicable.
- 3. Mount flange on pump, aligning pump shaft key with slot on flange.

4. Mount male half of coupler on pump; shaft end should be flush with coupler end.

- 5. Apply Loctite 242 to threads of set screw and tighten.
 - 6. Mount female half of coupler on motor; shaft end should be flush with coupler end.
 - 7. Apply Loctite 242 to threads of set screw and tighten.
 - 8. Mount pump-flange assembly to motor. Pump must be in horizontal position for proper lubrication.
 - 9. After assembly, observe coupler position through slot in flange. There should be about 1/8" space between coupler Motor halves.



09-19





Pump

End



© ~@

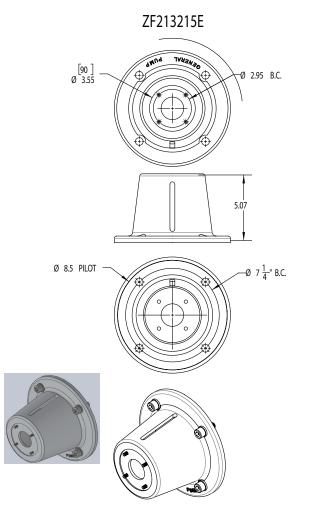
٦

End

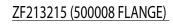
Flange/Coupler

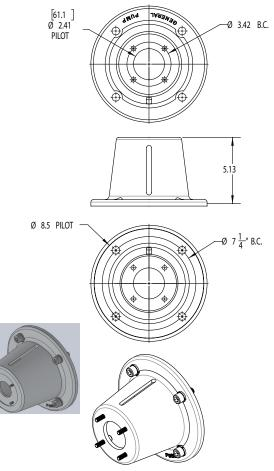




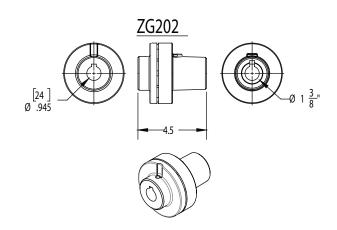


ZF213215





ZG202



Page 2 of 4

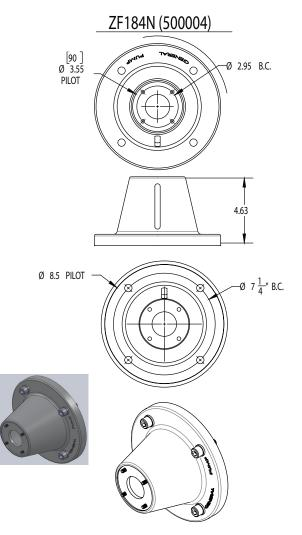


Ref 300130 Rev. F 09-19

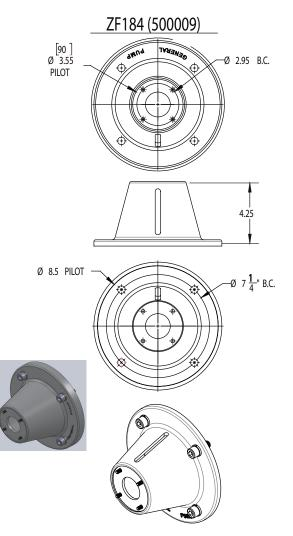
Flange/Coupler

DIMENSIONS

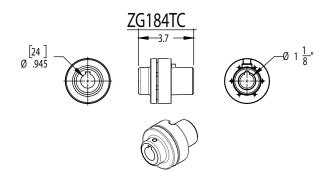




ZF184



ZG184TC



Page 3 of 4

Ref 300130 Rev. F 09-19

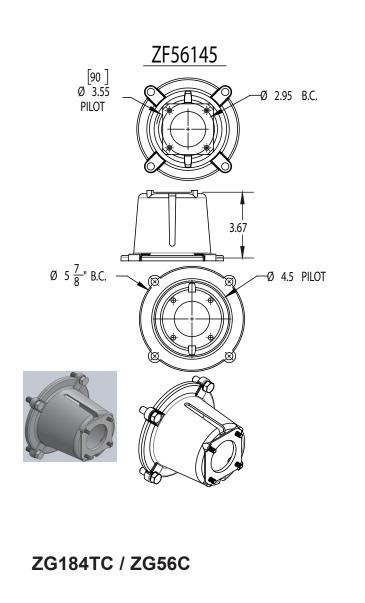


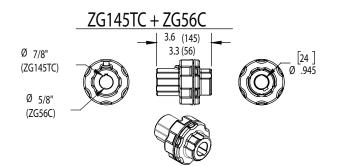
Flange/Coupler

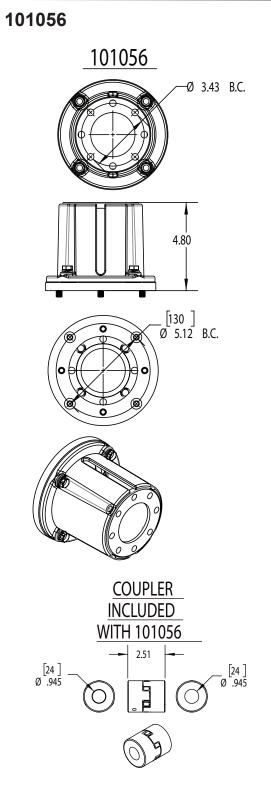
GENERAL PUMP <u>A member of the Interpump Group</u>

DIMENSIONS

ZF56145







Page 4 of 4

Ref 300130 Rev. F 09-19



GENERAL PUMP 1174 Northland Drive • Mendota Heights, MN 55120 Phone: 651.686.2199 • Fax: 800.535.1745 • e-mail: sales@gpcompanies.com • www.generalpump.com

.