GENERAL PUMP A member of the Interpump Group



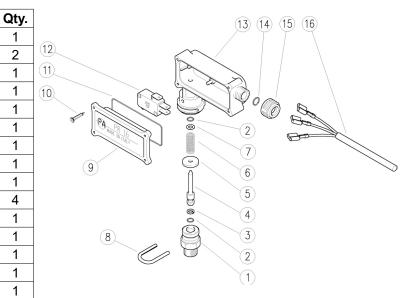
YPRESSWITCH1535 Pressure Switch

May be wired normally open or normally closed.

Part Number	YPRESSWITCH1535
Max Pressure	3600 PSI
Activation Pressure	350 PSI
Max Temperature	194° F
Max Voltage	250 Volts
Maximum Amps Resistive Load	16 Amps
Connection	3/8" NPT-M
Dimensions	3.3" x 3.6" x 1.04" w/ 47" Cord
Weight	.66 lbs
Materials	Stainless Steel, Buna-N, Plastic
*Not rated for inductive loads, N motors; will not handle start-up	

PARTS LIST

No.	Part No.	Description	ſ
1	Y29004451	Nipple, 3/8 NPT, SST	
2*	Y10303800	O-ring, 1.78 x 3.68	
3*	Y10400200	Back-up Ring, 4.2 x 7 mm	
4	Y29004331	Brass Piston	
5	Y29008631	Washer, 4 x 16 x 2.5 mm	
6	Y29008561	Spring	
7	Y14351900	Washer, 4 x 8 x 0.5 mm	
8	Y29008751	Clip, SST	
9	Y29004284	Cover	
10	Y16302000	Screw, 2.5 x 12 mm	
11*	Y10321042	O-ring, 2.62 x 42.52 mm	
12	Y15500100	Microswitch, 16A 250V	
13	Y29004184	Plastic Body	
14*	Y10310992	O-ring, 2.4 x 7.3	
15	Y29010984	Nut	ĺ
16	Y12500000	Cable	
*	Y29004824	Repair Kit	





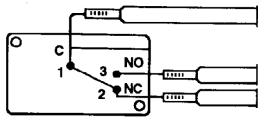
Ref 301140 Rev. A 05-23







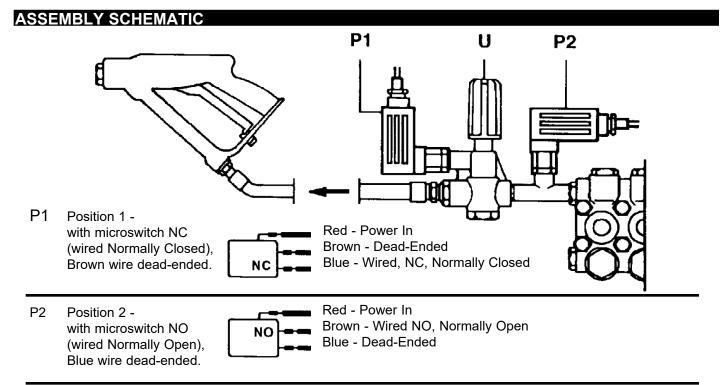
SWITCH SCHEMATIC



Red - Power In

Brown - Switch Normally Open Blue - Switch Normally Closed

Microswitch - Supplied with leads for an open or closed pressure switch. Choose which way switch is to be used and dead end the lead that is not in use. Above switch is wired normally closed with the brown wire to be dead-ended.



U Trapped Pressure Unloader

WARNINGS

WARNING: High Pressure Systems require a primary pressure regulating device (i.e. regulator, unloader) and a secondary pressure relief device (i.e. pop-off valve, relief valve). Failure to install such relief devices properly could result in personal injury or damage to pump or property. GP does not assume any liability or responsibility for the operation of the user's high pressure system.

> WARNING: This product can expose you to chemicals including lead, which is know to the state of California to cause cancer and birth defects or other reproductive harm. For more information, go

III WARNING III THIS PRODUCT MUST BE INSTALLED BY A QUALIFIED ELECTRICIAN TO AVOID RISK OF SHOCK OR ELECTROCUTION.



GENERAL PUMP 1174 Northland Drive • Mendota Heights, MN 55120 Phone: 651.686.2199 • Fax: 800.535.1745 • e-mail: sales@gpcompanies.com • www.generalpump.com

SSURE SV