GENERAL PUMP A member of the Interpump Group

Pumps Made Ready

PMR EP SERIES GAS FLANGE

FEATURES I

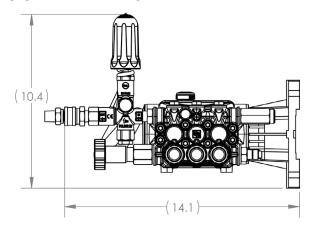
- Pump is ready to use right out of the box
- SAE J609B Gas Flange
- PULSAR4KHPEZ Unloader, 4050 PSI, 10 GPM
- 3/8" Quick Coupler and 3/8" Plug Included
- 3/4" Garden Hose Inlet Fitting with 1/4" Side Port
- 3/8" Hose Barb and Clamp Keeps Hose Secure and Sealed
- General Pump recommends installing a secondary relief and pressure gauge

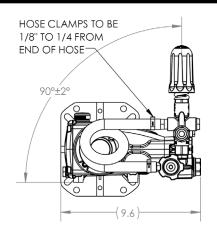


SPECIFICATIONS |

| Pump Model | PMREP1508G8 | PMREP1313G8 | |
|----------------------------|----------------|---------------------------|--|
| Maximum Volume | 3.4 GPM | 4.0 GPM | |
| Maximum Discharge Pressure | 3045 PSI | 4000 PSI | |
| Maximum Pump Speed | 3400 | 3400 RPM | |
| Maximum Inlet Pressure | 125 | 125 PSI | |
| Maximum Inlet Vacuum | FLOC | FLOODED | |
| Plunger Bore | .512 in. | .512 in. / 13 mm | |
| Plunger Stroke | .315in. / 8 mm | .512 in. / 13 mm | |
| Crankcase Oil Capacity | 15.0 | 15.0 oz. | |
| Maximum Fluid Temperature | 165 | 165° F | |
| Inlet Port Thread | 3/4" Garden F | 3/4" Garden Hose - Female | |
| Discharge Port Thread | 3/8" N | 3/8" NPT-F | |
| Shaft Diameter | 1.0 in. / : | 1.0 in. / 25.4 mm | |
| Weight | 15.9 | 15.9 lbs. | |
| Dimensions | 14.1" x 9. | 14.1" x 9.6" x 10.4" | |

DIMENSIONAL DRAWING





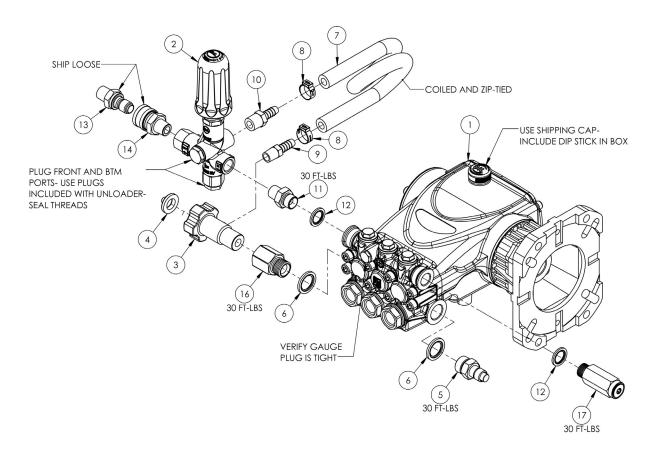






PMR EP SERIES GAS FLANGE

GENERAL PUMP A member of the Interpump Group



PARTS LIST

| Item No. | Part No. | Description | QTY. |
|----------|--------------|--|------|
| | EP1508G8 | Pump, EP, 1" Hollow Shaft, 3045 PSI, 4 GPM, EZ, 3400 RPM, Gas Flange | 1 |
| 1. | EP1313G8 | Pump, EP, 1" Hollow Shaft, 4000 PSI, 4 GPM, EZ, 3400 RPM, Gas Flange | 1 |
| 2. | PULSAR4KHPEZ | Unloader, T.P., 4050 PSI, 10.5 GPM, EZ Start | 1 |
| 3. | 680017WO | Inlet Fitting Assy, Long, 1/2" NPT, 1/4" Port | 1 |
| 4. | 700004 | Filter Washer | 1 |
| 5. | 2100612MB | Valve, PTP, 1/2" BSPP-M 140-151 Deg, 145 PSI | 1 |
| 6. | 680110 | Seal Ring, 1/2" BSPP | 2 |
| 7. | 639387 | Hose, 3/8" ID, 250 PSI BLK, 2 FT | 1 |
| 8. | 639897 | Hose Clamp, Crimp Type, 39/64" to 47/64", 9/32" WD | 2 |
| 9. | 638147 | 3/8" Hose Barb x 1/4" NPT | 1 |
| 10. | 638148 | 3/8" Hose Barb x 3/8" NPT | 1 |
| 11. | 639298 | Adapter, Hex, 3/8" BSPP-M x 3/8" NPT, Steel, 5000 PSI | 1 |
| 12. | 680029 | Washer, Face Seal, 3/8" BSP | 2 |
| 13. | D11009 | Plug, 3/8" QC x 3/8" NPT-M, Zinc Plated Steel, Hardened | 1 |
| 14. | D10004 | Coupler, 3/8" QC x 3/8" NPT-M, Brass | 1 |
| 15. | 400128 | Warning Label, Prop 65, 1.5" x.25" WD | 1 |
| 16. | 639385 | Fitting, 1/2" F-NPT x 1/2" BSPP | 1 |
| 17 | 10113648 | ASSY, SRV, 3/8" BSPP-M End Discharge, Preset 4800 PSI | 1 |

PMR EP SERIES GAS FLANGE

GENERAL PUMP A member of the Interpump Group

WARNINGS

WARNING: High Pressure Systems require a primary pressure regulating device (i.e. regulator, unloader) and a secondary pressure relief device (i.e. pop-off valve, relief valve). Failure to install such relief devices properly could result in personal injury or damage to pump or property. GP does not assume any liability or responsibility for the operation of the user's high pressure system.



During use, never exceed the maximum values of pressure, flow rate and temperature as stated in this document.



Maintenance and repair must be carried out by qualified and authorized staff only. Replace the filter parts with original spare parts only.



From time to time, it is necessary to check that the parts which are under pressure do not show cracks and/or leakages;the frequency of this check depends on the actual use. Inspect and clean the screen regularly.



WARNING: This product can expose you to chemicals, including lead, which is known to the state of California to cause cancer and birth defects or other reproductive harm. For more information, go to www.P65Warnings.ca.gov

