# GENERAL PUMP A member of the Interpump Group KF5M5B/KF5M9B

High Pressure "M" Series



- High pressure "MUD" pump
- Specifically designed to pump fluids and muds typical of the drilling industry
- Self cleaning ball valves
- Abrasion resistant packings and valves
- High heat dissipation power end
- Splash lubrication
- Quick servicing of packings (patent pending)
- Auxiliary PTO shaft available as an option B or C



#### **SPECIFICATIONS**

Pump Model	KF5M5B / KF5M9B		
Maximum Inlet Pressure	45 PSI		
Minimum Inlet Pressure	-10 Feet		
Maximum Fluid Temperature	140 <sup>0</sup> F		
Inlet Port Thread	1-1/2" NPT-F		
Discharge Port Thread	1" NPT-F		
Shaft Diameter	1.575" / 40 mm		
Stroke	1.968" / 50 mm		
Dimensions	20.7" x 14.5" x 9.9"		
Crankcase Oil Capacity	128.5 oz. (3.8 liters) (use GP Series 220 oil)		
Weight	158 lbs. / 69.3 kg		

# MATERIALS |

- AISI 420 SS manifold, nickel plated
- Special anti-friction light alloy connecting rods
- Valve ball and seats high resistance stainless steel
- High resistance light alloy crankcase
- Splash lubrication
- High density kevlar packings
- Tungsten carbide plated SS sleeves (KF5M9B)
- Ceramic sleeves (KF5M5B)

MODEL	FLOW	PRESSURE	RPM	HORSE POWER	CYLINDER TYPE	VALVE TYPE
KF5M5B	46.7 GPM	750 PSI		23.6 HP	Ceramic	
KF5M9B		1160 PSI	600 RPM	41.05 HP	Chromium carbide plated SS	BALL



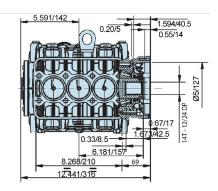


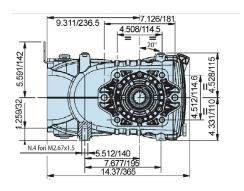


#### **DRIVE OPTIONS I**

# Hydraulic Motor Mount SAE J744-C or J744-B Spline Shaft 14T 12/24 DP

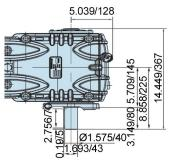


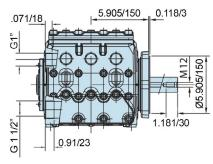


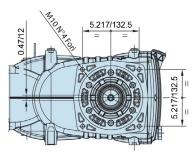


## Flange for Direct Drive Mount





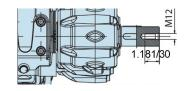


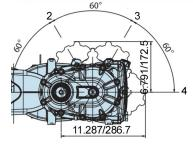


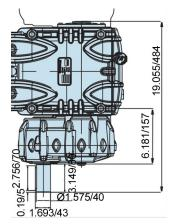
#### Gearbox



KF pumps can be supplied with a optional gearbox available in 3 different ratios. The gearbox can be mounted on the left or right side of pump in 4 different angles. Ratios R=1.25:1-R=1.50:1-R=1.83:1



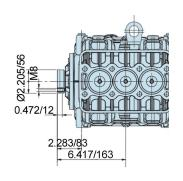


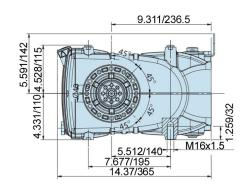


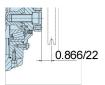
## **DRIVE OPTIONS I**

Auxiliary P.T.O. Opposite to Shaft Side









	Max. Torque	Max. Power	RPM
Pulley/Belts	14.61 Ft lb (65 N)	5.6 HP	600
Flex Joint Direct	29.23 Ft lb (130 N)	11.0 HP	600

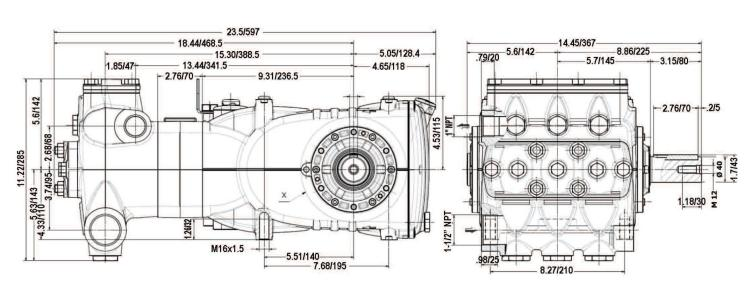
#### **ZRPM1** Revolution Counter





Inductive proximity sensor, c/w female connector M12 4 pin, IP67, field attachable, ring nut reduction M18x1.
Power Supply: 12/24 VDC

#### **OVERALL DIMENSIONS**



**GENERAL PUMP** 1174 Northland Drive • Mendota Heights, MN 55120 Phone: 651.686.2199 • Fax: 800.535.1745 • e-mail: sales@gpcompanies.com • www.generalpump.com

