GENERAL PUMP A member of the Interpump Group



SPECIFICATIONS

Part Number	DFSCP12
Operating Pressure	1,500 - 3,500 PSI
Max Flow	6.0 GPM
Dimensions	12.7" x 5.8"
Weight	4.0 lbs

DFSCP12

Flat Surface Cleaner

FEATURES / BENEFITS

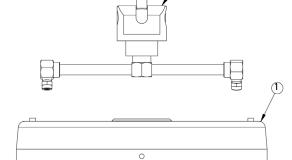
- Full 12" cleaning path •
- Can be connected directly to gun, lance, • telescoping wand
- Lightweight, anodized aluminum components •
- Durable polypropylene deck and handle
- Includes 1/4" quick disconnect plug

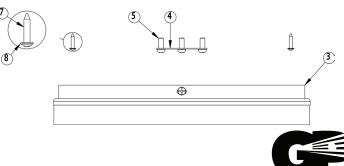
WARNING: Read Before Operating Machine Always wear protective eyewear Keep clear of rotating nozzles Never lock trigger gun open with any device Drain water in cold weather to avoid freezing Tampering with any part of this machine will void all warranties

PARTS LIST

NO.	PART NO.	DESCRIPTION	QTY.
1	2660193	Deck, 12"	1
2	2103076	Swivel, FSC, 12"	1
3	2660195	Assy, Brush	1
4	2630001	Plate, Retaining	1
5	2200017	Bolt, M6 x 14	4
6	2660194	Handle	1
7	2200006	Screw	2
8	2203407	Washer	2
		Repair Kits	
	2100292	Swivel Repair Kit	
	2660195	Brush Replacement Kit	

2





Ref 310159 Rev B 04-22



6

FLAT SURFACE CLEANER



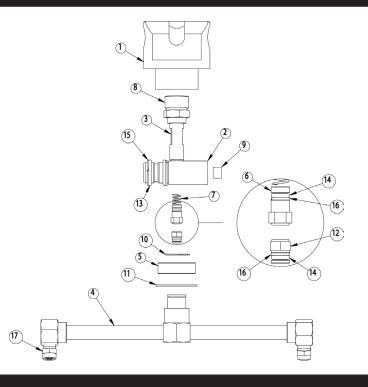


GENERAL PUMP A member of the Interpump Group

DFSCP12 Flat Surface Cleaner

PARTS LIST

NO.	PART NO.	DESCRIPTION	QTY.
1	2500006	Housing, Swivel	1
2	2510195	Swivel, Inlet	1
3	2550124	Tube, Inlet	1
4	2103077	Assy, Arm, 12"	1
5	2640018	Bearing, Ball	1
6	2520103	Stem, Upper	1
7	2820007	Spring	1
8	D10022	Fitting, M22	1
9	2510196	Plug, Pipe, 1/4 NPT	1
10	2202020	Snap Ring	1
11	2202019	Snap Ring	1
12	2520105	Stem, Lower	1
13	2701056	O-ring	2
14	2701057	O-ring	2
15	2710023	Back-up Ring	2
16	2710024	Back-up Ring	2
17	2103078	Nozzle	2



ASSEMBLY / OPERATING INSTRUCTIONS

- 1. Connect directly to gun, lance or telescoping wand.
- 2. Turn water on and open trigger gun for flow of water through nozzles. Nozzles must have flowing spray. If not, remove tips and clean; reassemble, making sure nozzle groove is parallel to spray bar. Use thread sealant when installing nozzles.
- 3. Start pressure Washer. The flat surface cleaner is ready for operation.
- 4. Move the flat surface cleaner slowly across surface. If spriping occurs, slow down your pace.
- 5. Periodically check weep hole on bottom of swivel. Water may seep slowly; if water sprays out, stop and replace swivel.
- 6. For maximum effectiveness keep spray tips clean. If the machine vibrates, stop and clean spray tips.

DO NOT ALLOW MACHINE TO REMAIN STATIONARY ON SOFT SURFACES SUCH AS WOOD.

Caution: Striking any raised obstacle during operation will damage machine. If contact does occur and results in vibration when operating machine, STOP and replace spray bar. Continued operation could result in serious injury or damage to machine.



WARNING: This product can expose you to chemicals, including lead, which is known to the state of California to cause cancer and birth defects or other reproductive harm. For more information, go to www.P65Warnings.ca.gov Made in China

GENERAL PUMP • 1174 Northland Drive • Mendota Heights, MN 55120 Phone: 651.686.2199 • Fax: 800.535.1745 • email: sales@gpcompanies.com • www.generalpump.com

